

Catalog #:

Project:

Date:


Type:

Notes:

3" acrobat LED Baffle Downlight - Warm Dimming

IC/CP Shallow New Construction Housing

Round or Square / Trimmed or Trimless



Wattage	ССТ	Delivered Lumens	Efficacy	
10W	1850 - 3000K	680lm	68lpw	
15W	1850 - 3000K	945lm	63lpw	

Lumens will vary depending on CCT, optic & lens option

Description

- Acrobat Air Tight IC/Chicago Baffle downlight delivers over 900lm through a 3" aperture with four optical distributions. Delivered lumens are maintained in different ceiling thicknesses.
- · Ceiling access needed.

LED Light Engine

Warm dimming LED technology provides the natural sensation of circadian rhythm.

Field Replaceable Dimming Driver

- Power factor > 0.9, 50/60Hz
- · Multiple dimming drivers available
- Complies with IEEEC62.41 surge protection

Housing

18 gauge galvanized steel housing and junction box with 1/2" trade size knockouts. Includes universal butterfly brackets to accommodate C-Channel, adjustable bar hangers, and EMT. C-Channel is recommended for T-bar ceilings and must be ordered separately. Adjustable wood joist bar hangers are included. Max. ambient temperature: 104°F (40°C)

Ceiling Thickness

- Accommodates ceiling thickness from 1/2" to 1-1/4" (Extended 2" collar available, must specify)
- · Delivered lumens are maintained through entire range

Trim Style

- Die-cast aluminum baffle trim with powder coat finishes, consult factory for custom finishes
- · Trimless mud plate and wood ceiling option available

Accessories

Accommodates (2) accessories, a media holder is required. Accessories are not compatible when used with lensed trim.

Emergency

Remote inverter operates for 90 minutes with remote test switch available, requires above ceiling access.

Listing/Warranty

- · Patent pending
- Five (5) year limited warranty
- UL listed to US and Canadian standards for damp locations
- UL listed to US and Canadian standards for wet locations when used with lens
- Meets ASTM E283 standards
- · CCEA approved Chicago rated





Housing Order Matrix (Example: A3-SP10S-WD10-R00)

A3-SP (IC/CP) 10 (10W) 15 (15W) 10 (10W) 15 (15W) 10 (10W) 15 (15W) 10 (10W) 11 (Lutron Hi-lume® 2-Wire 1% 120V) 12 (Lutron EcoSystem® 5% 120-277V) 13 (Lutron Hi-lume® 2-Wire 1% 120-277V) 14 (Lutron Hi-lume® 3-Wire 1% 120-277V) 14 (Lutron Hi-lume® 3-Wire 1% 120-277V) 15 (eldoLED DALL 1% 120-277V) 16 (eldoLED 0-10V 1% 120-277V) 17 (Remote ERP, Universal Dim, 10 (Spot) 30 (Narrow Flood) 50 (Flood) 80 (Wide Flood) 11 (Spot)	(blank) (Flanged) TL (Trimless) WC (Wood Ceiling)	00	(blank) (Standard 1-1/4") -2 (Up to 2")

^{1.} Ceiling access required

Trim Order Matrix (Example: A3-2RWH-WH10-NL-00)

Trim	Aperture	Baffle Finish		Flange Finish		Lens Type		Rev
A3-2	R (Round) S (Square)	BL SA	(White) (Black) (Satin Aluminum) (Bronze)	-WH	(Trimless / Wood Ceiling) (White) (Black) (Satin Aluminum) (Bronze)	-FR -MP	(No Lens - damp location) (Frosted - wet location) (Solite - wet location) (Clear - wet location)	-00

Accessories (Note: Media holder required)

A3-MHLDR	(Media Holder- required)
A3-HEX	(Hex Louver)
A3-FR	(Frosted Lens)
A3-MP	(Solite Lens)
A3-CL	(Clear Lens)
A3-LS	(Linear Spread Lens)

C-Channel Bar Hangers

LCB-27 (27" C-Channel) **LCB-52** (52" C-Channel)

Optics

A3-10-OPTIC (10° Spot)
A3-30-OPTIC (30° Narrow Flood)
A3-50-OPTIC (50° Flood)
A3-80-OPTIC (80° Wide Flood)

Emergency

EM-1000 (25W LED Remote Inverter)
EM-1002 (10W LED Remote Emergency Driver)
EM-1003 (35W LED Remote Inverter)
EM-1004 (50W LED Remote Inverter)

Revised 10/24/18



Forward and reverse phase dimming at 120V only

3" acrobat LED Baffle Downlight - Warm Dimming

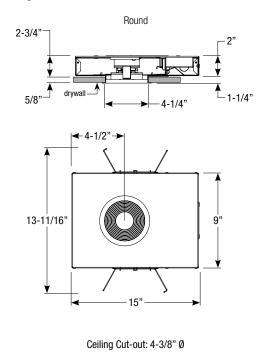
IC/CP Shallow New Construction Housing

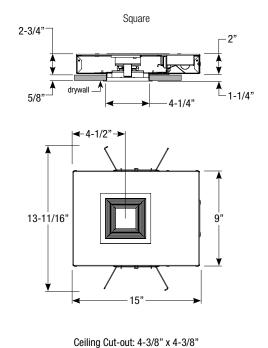
Round or Square / Trimmed or Trimless

Catalog #: Type:
Project: Date:

Notes:

Housing Dimensions





Trim Dimensions

